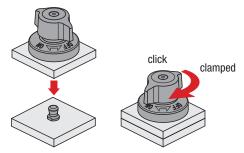
Technical Information Quarter-turn latches K2256 and clamping pins K2257



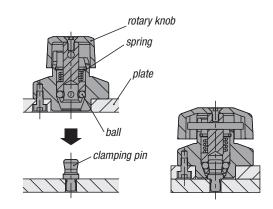
1. Application:



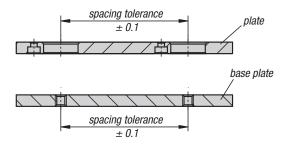
Check that the rotary knob is in the "OFF" position. Set the quarter-turn latch over the clamping pin and turn the rotary knob to the "ON" position. When fully clamped, a click sound is heard.

2. Function:

Four balls hold the clamping pin and clamp the plates together.

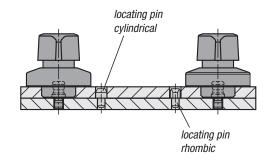


Production tolerances:



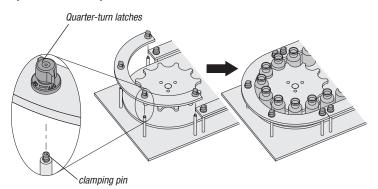
Repeat accuracy:

A higher repeat accuracy can be achieved with the aid of additional locating pins (not supplied).



Application examples:

Replacement of the plates



Lifting the suction pads

